PROCUREMENT STRATEGY FOR BENEFICIAL REUSE CONSTRUCTION – RESTORING FORMER MARSHES IN SAN FRANCISCO BAY –



Dilip Trivedi, Moffatt & Nichol Walnut Creek, CA

WEDA Oct 2021

Study Funded by: California State Coastal Conservancy

STUDY OBJECTIVES

- 1. Evaluate beneficial use of dredged material focus on Eden Landing
- 2. Develop construction costs
- 3. Develop contracting options for a procurement strategy
- 4. Include Redwood City Harbor as first project
- 5. Compare costs for Beneficial Reuse to Current Practices
- 6. Assess constraints for beneficial reuse in Bay Area



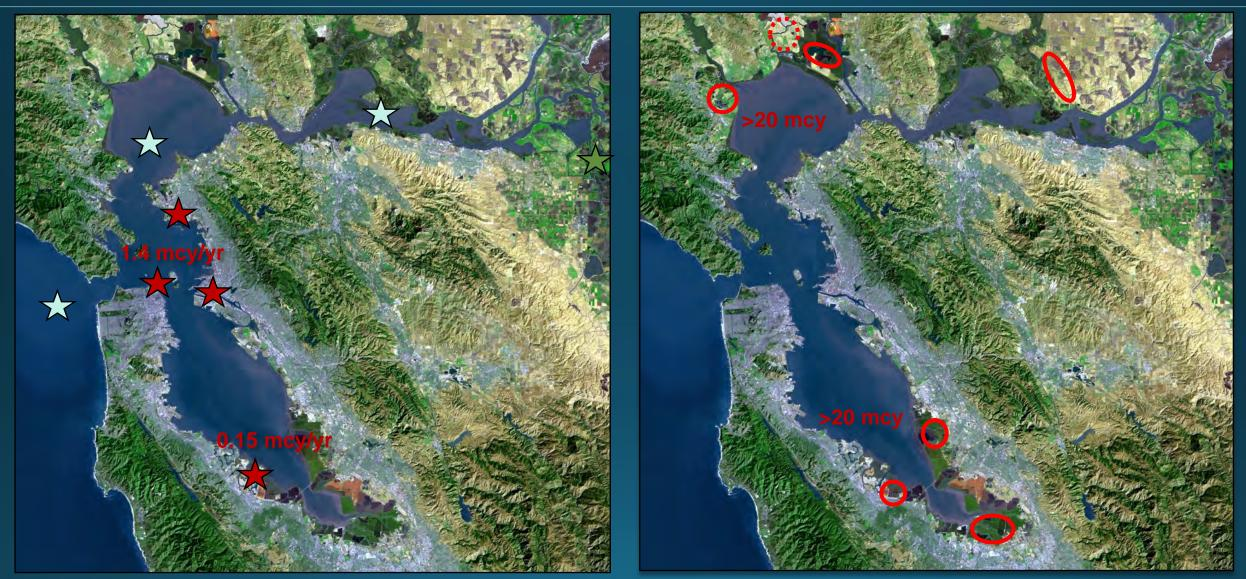
SUMMARY AND CREDITS

- 1. Costs for Beneficial Reuse at Eden Landing \rightarrow <u>\$22 to \$52 million</u> over 7 yrs
- 2. Concession Model \rightarrow additional cost of about \$3 million/yr to the region BUT Significant Upfront Costs
- 3. <u>Competition</u> with other Reuse sites will remain (Montezuma, Cullinan, Others)
- 4. Long-Term Changes needed for shift from Aquatic to Beneficial Reuse
 - > Partnering with and <u>Supporting</u> USACE
 - Non-O&M Program Funding Source(s) at time of bids
 - Bundling/Streamlining <u>Multiple</u> Projects Essential
 - Explore <u>Multi-year</u> Dredging Contracts
 - Re-evaluate <u>Hydraulic</u> Dredging option
 - Include In-Bay Beneficial Reuse within mix

[credits – prior SCC work, dredgers, others]



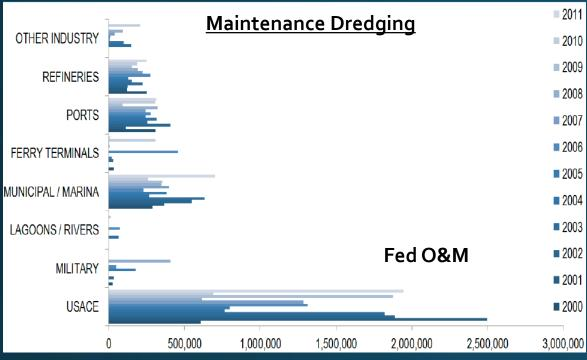
SAN FRANCISCO BAY – DREDGING / BENEFICIAL REUSE



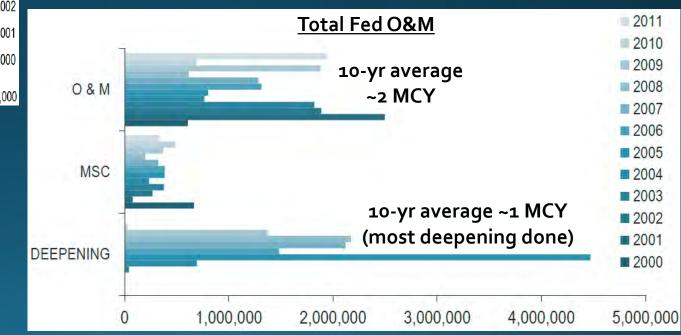
About 4 mcy/yr dredged now (>6 mcy/yr before BRAC) About 1.5 mcy/yr from Central & South Bay

>25 yrs capacity for Beneficial Reuse

DREDGING VOLUMES BY SECTOR & ACTIVITY (2000 TO 2011)



- Fed O&M is largest proportion
- 51% of CA's O&M \$\$ intended for SF Bay (\$95 million requested by CMANC)
- Half of it (~\$45 million) for Oakland, Redwood, Richmond, Pinole

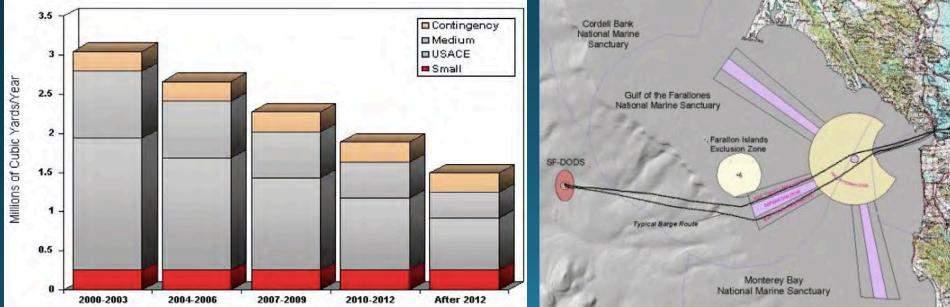


FOUNDATION OF LTMS GOALS (SINCE 1999)



LTMS EIS/EIR Finalized (1999)

- > Established goals
- Transition over 12-year period
- > Emphasis on *beneficial reuse*
- Creation of "safety valve"(60 miles offshore in >5000')



GOOD EARLY PROJECT IMPLEMENTATIONS

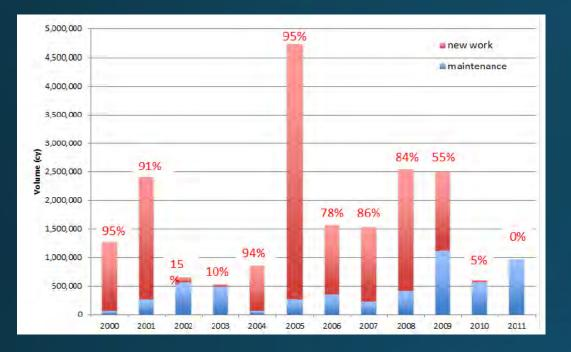


Montezuma Wetlands (2000 ac ongoing) Oakland 50' deepening, now maintenance (private, tipping fee based)

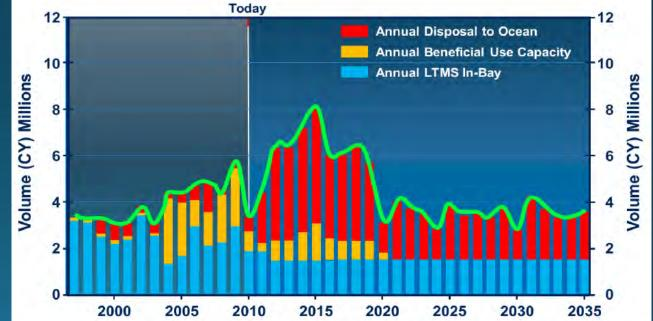


Hamilton Army Airfield (700 ac) Oakland 50' deepening (\$240 million)

BUT....LIMITED TO CAPITAL PROJECTS



- Deepening projects constituted almost all of the beneficial reuse since LTMS
- However, almost all of the deepening projects completed in Bay
- Maintenance dredging going to DODS (supposed to be safety valve)



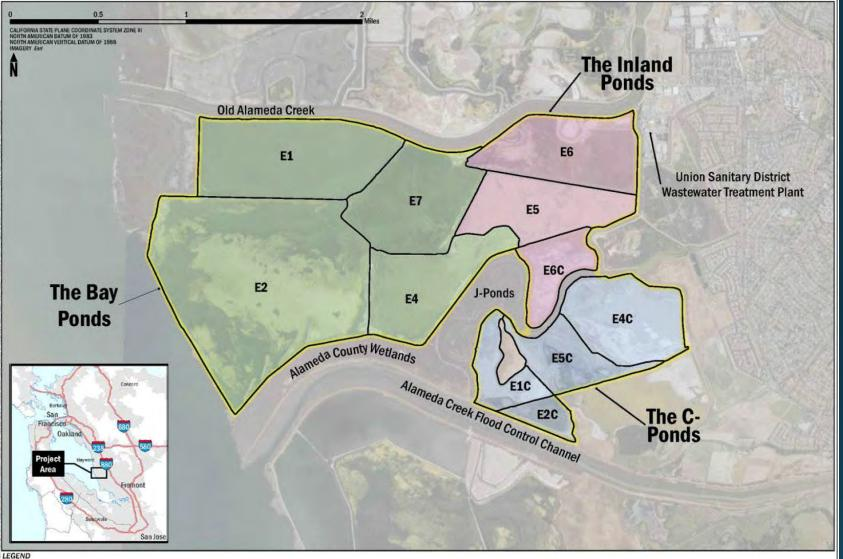
SOUTH BAY SALT POND RESTORATION CONCEPT

Pond	Area (Acres)	Placement Volume (CY)
E1	297	1,052,000
E2	692	2,449,000
E4	202	501,000
E7	217	723,000
Total	1408	4,725,000

Assumptions: Raise pond bottoms to average elevation of +6 ft NAVD88

Repair internal levees

Discharge weir to Bay or Old Alameda Creek



Phase 2 Eden Landing Project Area The Bay Ponds The Southern Ponds The Inland Ponds

Final Environmental Impact Report, Appendix E Preliminary Design Memorandum of Dredged Material Placement at Southern Eden Landing

Offloader Procurement Strategy

APPROACH

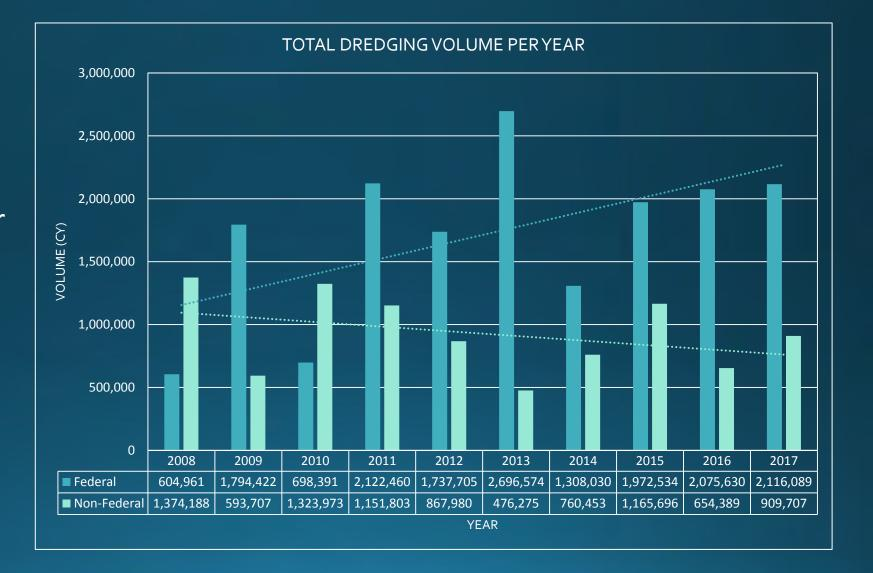
- 1. Identify Material Sources/Volumes
- 2. Develop Conceptual Improvements
 - Onsite Improvements
 - Offsite Improvements
- 3. Develop Contracting Alternatives
 - Concession Model (separate entity for offloading)
 - USACE Model (offloading is part of dredging project)
- 4. Estimate Construction Costs for Both Alternatives
- 5. Compare to Current Practices



MATERIAL SOURCES – ANNUAL MAINTENANCE DREDGING VOLUMES

Average annual dredging volumes from 2008-2017:

- Federal 1.7 MCY/year
- Non-Federal 0.9 MCY/year



MATERIAL SOURCES - MAINTENANCE PROJECTS

Maintenance Projects	Frequency (Years)	Annual Volume (CY)	Historical Disposal Site(s)	Work Windows	Distance to Eden Landing (Miles)			
FEDERAL	FEDERAL							
Oakland Inner & Outer Harbor	1	429,304	SF-11, Montezuma, Winter Island, Hamilton	Aug. 1 – Nov. 30	23.7			
Redwood City Harbor	1.4	231,524	SF-10, SF-11, Hamilton, Bair Island, Montezuma	Jun. 1 – Nov. 30	3.4			
Richmond Inner & Outer Harbor	1	286,299	SF-10, SF-11, Hamilton, Cullinan, Montezuma	Jun. 1 – Nov. 30	35.3			
	Subtotal	861,266						
MID-SIZED NON-FEDERAL								
Chevron	1	114,400	SF-10, SF-11, Hamilton, Montezuma	Jun. 1 – Nov. 30	32.2			
Port of Oakland (Berths)	1	76,288	SF-11, Hamilton, Montezuma	Aug. 1 – Nov. 30	25.4			
	Subtotal	190,688						
TOTAL ANN	UAL DREDGING	1,051,954						



DELIVERY / PLACEMENT SCENARIOS

DELIVERY SCENARIO	Annual Quantity Dredged (CY)	Annual Quantity Placed (CY)	Annual Duration (Months)*	Project Duration (Years)
Existing Levees Around Ponds (No Improvements)				
Scenario 1: Oakland + Redwood City Federal	660,800	726,880	1.74	5
Scenario 2: Oakland + Redwood City + Richmond Federal	947,100	1,041,810	2.83	4
Scenario 3: Oakland + Redwood City + Richmond Federal +	1,137,800	1,251,580	3.62	3
Chevron + Port of Oakland Berths				
Improved Levees Around Ponds				
Scenario 1: Oakland + Redwood City Federal	660,800	726,880	1.74	7
Scenario 2: Oakland + Redwood City + Richmond Federal	947,000	1,041,810	2.83	5
Scenario 3: Oakland + Redwood City + Richmond Federal +	1,137,800	1,251,580	3.62	4
Chevron + Port of Oakland Berths * Significantly compressed duration compared to curren				

* Significantly compressed duration compared to current practice



ONSITE IMPROVEMENTS

Electric Option:

- 1. Power drop from OH transmission line
- 2. Temporary pole line to shore

Electric/Diesel Option:

- 1. Improve Internal Levees
- 2. Submersible power cable
- 3. Shore discharge pipeline

Onsite Improvement Costs: Electric Option - \$14.9M Diesel Option - \$6.8M





OFFSITE IMPROVEMENTS

- Offloader located near ship channel
 3 miles from Eden Landing shoreline
- 20-25 feet depth to allow for fully loaded scows
- Mooring system approx. 30 steel pilings
- Pipeline 16,500 lf submerged pipeline
- Booster pump (s)
- Submersible power cable

Offsite Improvement Costs: Electric Option - \$6.4M Diesel Option - \$2.1M





- 1. Concession Model (separate entity for offloading)
 - SCC would contract with 3rd party entity to procure and operate an offloader
 - Onsite and Offsite improvements constructed
 - Costs include onsite improvements, offsite improvements, Offloader mobilization and operations, shoreside placement, engineering design, CM, contingency, & escalation
- 2. USACE Model (offloading is part of dredging project)
 - Two or more Federal projects are bundled and bid as one contract
 - Offloading at Eden Landing is bid as Alternate Bid
 - SCC would contract only for minimal onsite improvements
 - All other activities included with dredging contract



COMPARISON OF COSTS

	Total Project Cost (\$M)							
ESTIMATE DESCRIPTION	Site Improvements	Mob/Demob	Dredging & Transport	Offloading	Remaining Dredging	Site Management	Total*	Difference
Current Disposal Practice Oakland/Redwood City (over 7-Years)	N/A	\$16.5	\$195.4	N/A	N/A	N/A	\$212.0	-
Concession Model* Oakland/Redwood City (compressed schedule)	\$9.0	\$14.9	\$75.9	\$41.2	\$88.4	\$4.2	\$233.5	+\$21.5
USACE Model Oakland/Redwood City (Bundled)	\$5.1	\$46.0	\$75.9	\$42.5	\$88.4	\$5.9	\$263.7	+ \$51.7

*The SBSP project would have to upfront about \$60 million and recoup a significant portion of this cost via a tipping fee



SUMMARY

- 1. Additional Costs \rightarrow \$22 million to \$52 million over 7-years but significant upfront costs
- 2. Concession Model \rightarrow additional cost of about \$3 million/year to the region
- 3. Competition with other Reuse sites will remain (Montezuma, Cullinan, Others)
- 4. Long-Term Changes needed for beneficial reuse (as opposed to project by project)
 - Partnering with and Supporting USACE essential (Federal Standard, Total Costs)
 - Reliable & sustainable funding source(s) needed to augment the O&M program budget
 - Bundling and/or Streamlining Multiple Projects
 - Multi-year dredging contracts
 - Re-evaluate Hydraulic Dredging option
 - In-Bay Beneficial Reuse at other sites needs to be included in mix

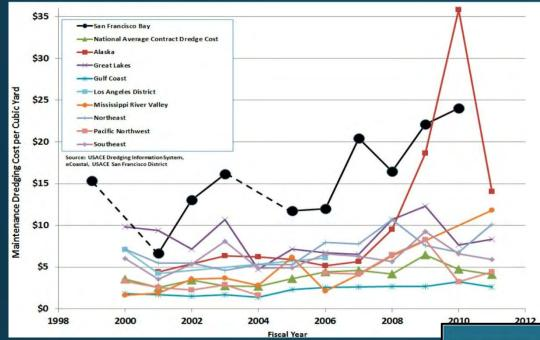


Questions



Offloader Procurement Strategy

Beneficial Reuse Costs Unsustainable....



Component	Cost	Cost/CY				
Site Construction						
Design and PED	\$34.9 m	\$6.20				
Construction Management	\$3.3 m	\$0.59				
LERRDs and Relocation	\$2.6 m	\$0.46				
Site Shaping, Culverts, and Nursery	\$26.7 m	\$4.74				
Planting, Surveys, and Monitoring	\$2.0 m	\$0.36				
Other	\$1.3 m	\$0.23				
Off-loading/Placement Increment (HWRP Share)	\$24.9 m	\$4.42				
Dredging/Off-loading (Paid by 50-Foot Project and USACE O&M Projects)						
50-Ft Project (3.46 mcy)	\$99.3 m	\$28.70				
Oakland Harbor O&M (1.02 mcy)	\$23.2 m	\$22.75				
Richmond Harbor O&M (0.75 mcy)	\$12.4 m	\$16.53				
Pinole + RWC O&M (0.40 mcy)	\$7.6 m	\$19.00				
Total Cost to Construct HWRP	\$238.2 m	\$42.31				

Challenges....

Clear that we need beneficial reuse of *Corps-dredged O&M Material*, but.....

Technical Challenges:

- Urbanization around ports (no sponsor provided site)
- Distance to disposal site (clamshell dredging + scows)
- Mudflats fronting beneficial reuse site (shallow draft scows)
- Federal Standard (beneficial reuse more expensive)
- Annual appropriations (multi-year contracts difficult)





