INVESTIGATION INTO TURTLE MITIGATION STRATEGIES WITH TSHDS

Kelsey S. Lank

20 January 2023







Outline

BACKGROUND

RESEARCH QUESTION

MITIGATION STRATEGIES

SUMMARY OF FINDINGS

NEXT STEPS



Introduction: Background

- TSHD (Trailing Suction Hopper Dredge) projects are influenced by environmental and contractual requirements which protect marine wildlife during vulnerable periods of their life cycle:
 - Nesting/breeding
 - Migration
- During these "turtle windows," TSHD work is either **fully prohibited** or **allowed conditionally** with mitigation measures in place to prevent interaction between the dredge work and wildlife
- Standard strategies generally successful, but remain relatively unchanged for many years

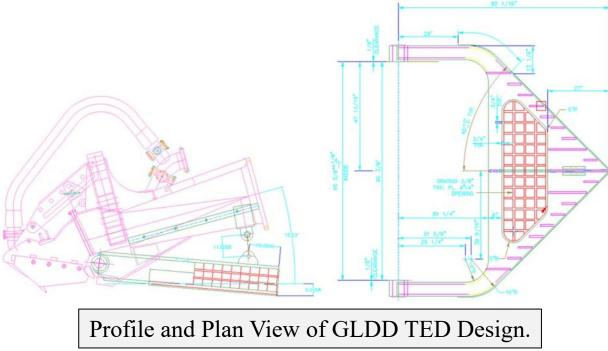


Introduction: Research Question

What different types of sea turtle mitigation strategies exist that could be applied to TSHDs?

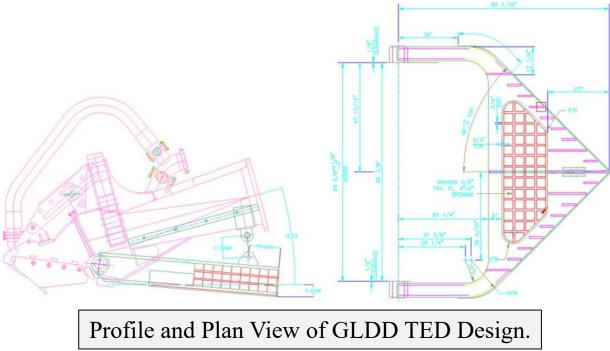
- Strategies organized by the type of cue they utilize:
 - Physical
 - Visual
 - Auditory
- Considered features for each strategy:
 - Application feasibility to TSHD
 - Effectiveness at preventing sea turtle entrainment and/or mortality
 - General concerns





- Dragged along the seafloor, the TED produces a sediment wave that encourages turtles to move away from the draghead
- TEDs of various design are widely used in the dredging industry
 - Excellent success rate!

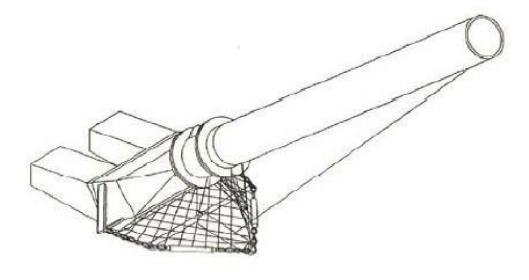




- Large rocks or obstacles have potential to damage the TEDs
- Detached pieces can be sucked into the draghead and cause further damage
- Dredge production is also hindered



Physical Cues: Turtle Excluder Skirt (TES)

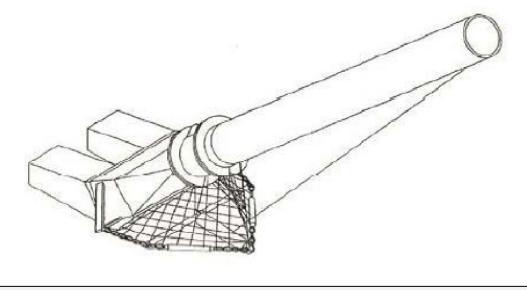


USACE "Combined Chain Deflector" Design (Henriksen et al. 2015)

- TES is an attachment to hopper draghead creating sediment waves to remove sea turtles from the path of the draghead, similar to TEDs
- A flexible network of weighted chains held in a V-shape by a centrally placed cable connecting the leading edge of the "skirt"



Physical Cues: Turtle Excluder Skirt (TES)



USACE "Combined Chain Deflector" Design (Henriksen et al .2015)

- Flexible design less susceptible to damage from obstacles, but the chains are more fragile than the forged metal plates of the TEDs
- Integrity of the device could negatively impact production schedules due to frequent repairs
- Pieces of broken chain could be left on the seafloor or enter the draghead causing damage
- This less-robust design could achieve less penetration of the seafloor than TEDs, reducing the system's efficiency

Physical Cues: Turtle Tickler Chains (TTC)





Curtain TTC TSHD Ellis Island

- Curtain provides a wider spread and increased number of contact points with seafloor
- Curtain position and chain length are dredge-specific and influenced by site conditions

Physical Cues: Turtle Tickler Chains (TTC)

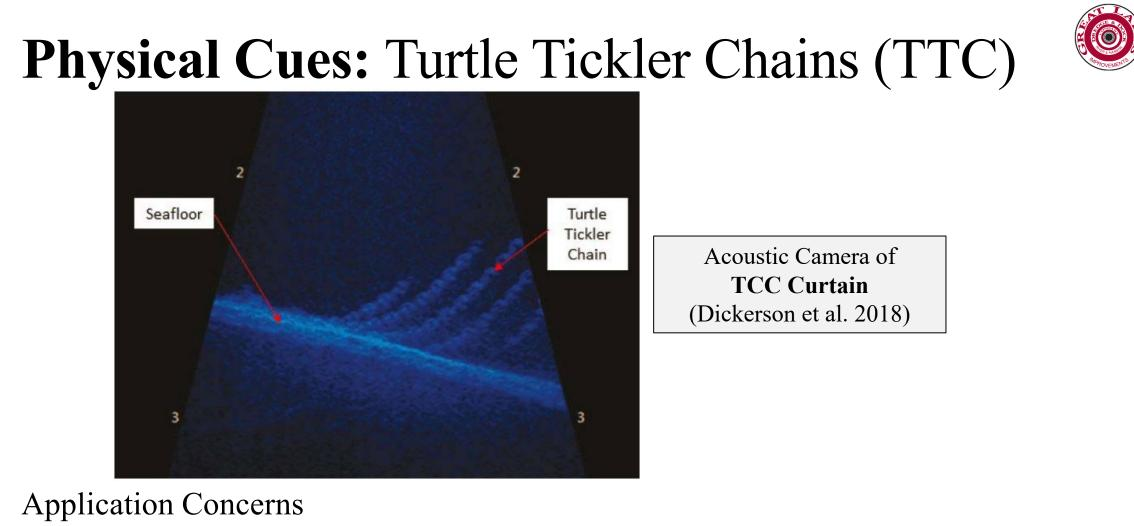




Draped TTC (Wheatstone Project LNG)

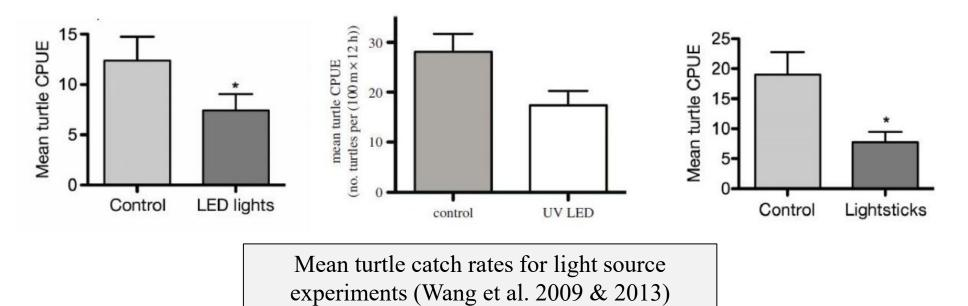
Description

• Draped assembly does not share the same installment flexibility as the curtain assembly, being installed to the draghead rather than along the drag arm



- + During testing the curtain maintained contact with the seafloor
- The efficiency of this system is influenced by the composition of the seafloor: greater vertical and horizontal fluctuation on soft, silty bottoms compared to sandy
- Physical interaction between the system and the ship would have to be addressed to ensure no damage to either the ship or the apparatus itself





- Efficacy as a turtle mitigation strategy has been verified through experiments in the Americas and Mediterranean
- LEDs and chemical light stick colors based on the spectral range of sea turtles, with green being the most effective deterrent
- Theorized that success is achieved because the light sources illuminate the hazard

Visual Cues: Light Sticks, LEDs, & UV LEDs

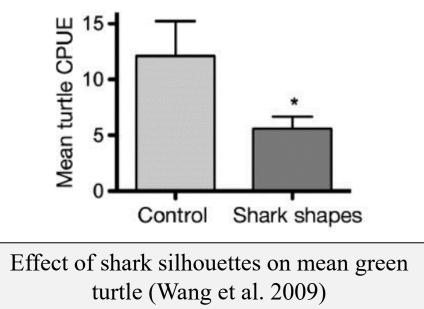


TSHD Ellis Island outfitted with green lights

- Concern that juvenile turtles may be attracted to light sources
 - Note: laboratory experiments performed with juvenile loggerhead turtle hatchlings have shown an observed aversion to light within some spectral ranges
- Chemical Sticks 24hr life or Battery UV LED requiring to be changed monthly cost and waste of the method must be heavily considered



Visual Cues: Shark/Predator Silhouettes



- Sharks are sea turtles' primary predator and seeing their image triggers an ingrained "flee" response
 - Response the same even for turtles raised in captivity
- Two methods were considered: attaching silhouettes directly to the dredging equipment and towing silhouettes using underwater unmanned vehicles (UUVs)



Visual Cues: Shark/Predator Silhouettes



3D Predator silhouette examples (Reef Doctor 2017)

- Installation onto the dragarm could vary in difficulty
- UUV usage reduces risk of equipment damage, but introduces concerns about navigating safely around operations
- During operations, water transparency and time of day could impact affect the efficiency

Auditory Cues: Acoustic Deterrent Devices





Acoustic Deterrent Devices (ADDs) (Crosby et al 2013)

- Sounds alert sea turtles to the presence of a threat (e.g. a fishing net, power plant, or dredging equipment)
- Frequencies can be adjusted, isolating the impact to a single type of marine animal
- Using sound as instead of light attractive because sound waves move easier underwater, are unhindered by environmental changes like water clarity

Auditory Cues: Acoustic Deterrent Devices





Acoustic Deterrent Devices (ADDs) (Crosby et al. 2013)

- + Auditory devices on netting has demonstrated great success in reducing sea turtle entrainment by up to 65%
- Studies have shown that while sea turtles may be initially deterred, they are likely to grow used to the sound
- In some fishing net experiments, sea turtles became attracted to the sound, associating it with a food source

Auditory Cues: FaunaGuard





Description

• Unlike other ADDs, FaunaGuard is "designed and tested scientifically for specific marine fauna species or groups of species"

FaunaGuard transducers and hydrophone

(Van der Meij et al. 2015)

• Designed predominantly to be deployed in an area prior to underwater operations

Auditory Cues: FaunaGuard






FaunaGuard transducers and hydrophone (Van der Meij et al. 2015)

- Has proven successful in the wild with fish and porpoises, but experiments with wild sea turtles have yet to achieve similar results
- Data shows that the signal emitted by the equipment is still too quiet to be an effective/reliable deterrent



Summary of Findings

- Physical & visual cues were the most successful in causing these desired behaviors
 - TTC (curtains), shark silhouettes, and UV LED light sources
- Little to no published work for turtle mitigation strategies related to the dredging industry
 - Commercial fishing
 - Aquaculture



LED light attachment on netting (Ortiz et al. 2013)

Next Steps



- Collect data that supports the science behind protecting turtles
- Publish & distribute research
- **Communication & cooperation** between local/federal government, environmental groups, and dredging industry experts

THANK YOU FOR YOUR TIME!



Production Engineer, GLDD

klank@gldd.com

630-418-0507

